

Recent Innovations in Longevity Risk Management; A New Generation of Tools Emerges

Passion to Perform

Pretty Sagoo – Insurance Structured Solutions Group Roger Douglas – Head of Risk - Pensions and Insurance

8th September 2012

Who we are



- 27 People dedicated to Longevity/Mortality at Deutsche Bank
- Acquisition of Abbey Life c. £1bn
- Longevity is core and strategic part of DB platform
- Transacted some of the largest longevity/mortality transactions to date
- Offer a wide variety of solutions to insurance companies and pension funds
- Market leader in all areas of longevity risk transfer
 - Annuity book hedging
 - Corporate pension hedging
 - Extreme mortality reserve financing / regulation XXX
 - Value in-Force / Embedded Value Monetisation

Deutsche Bank Group – A Longevity and Mortality Market Leader





AEGON

€12bn

Longevity Index Hedge

DB role

Netherlands January 2012



Rolls Royce Pension Fund Trustees

£3bn

Bespoke Longevity Swap (Derivative)

UK

November 2011



BMW (UK) Trustees

£3bn

Bespoke Longevity Swap (Insurance)

UK

February 2010



Value-in-Force Monetisation of Spanish and Portuguese life insurance portfolios, generating a capital gain of EUR 490m (before tax) for the group

Spain July 2012

Summary of talk



- Liquidity and standardisation are still not prevalent in the longevity market
- Some major changes still need to take place for this to become a reality
- The market is slowly evolving
- The establishment of indices and standard products is helping
 - as are a number of market related factors
- Further developments are needed such as:
 - Continued investor education and interest and;
 - More transactions, such as those executed by Deutsche Bank and AEGON
- There are some 'key ingredients' which made the Deutsche Bank-AEGON transaction work. We think these form a good template of what transactions need to be successful.

Agenda



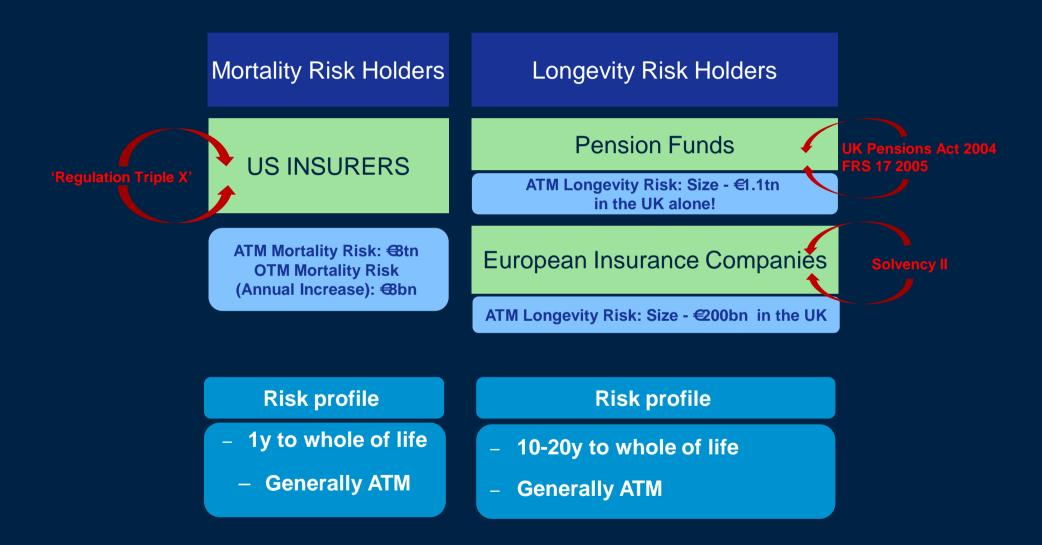
- 1. The Mortality/Longevity Landscape
- 2. The investor's perspective
- 3. A move towards standardisation in the longevity market
- 4. Capital Market Solutions A Template
- 5. DB-AEGON Case Study



The landscape

The Landscape

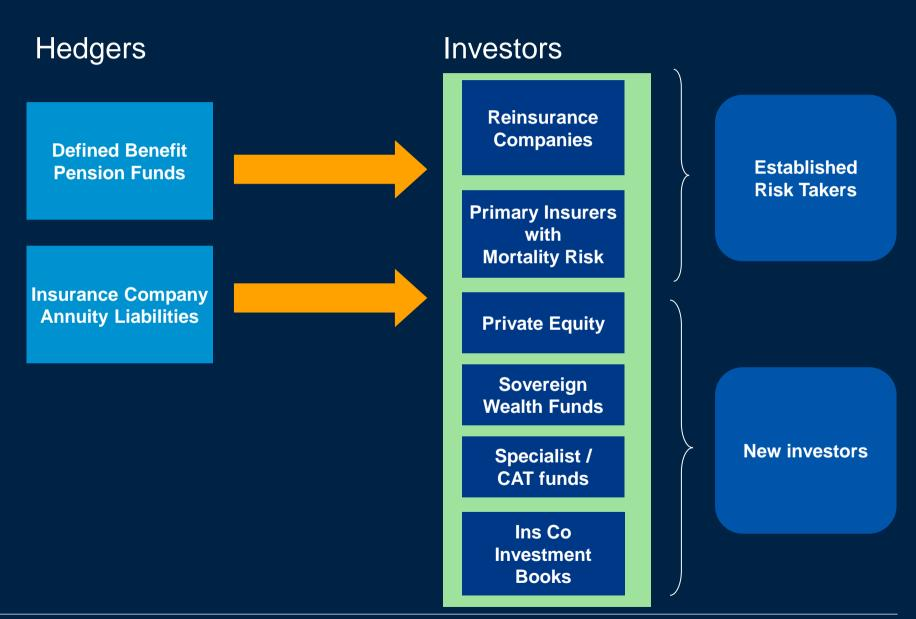




Source: Top 10 US insurers statutory filing 2010, Milliman White Paper on Life ILS market, LLMA conference presentation - November 2010, OECD Pensions at a Glance 2011 and 'AXA: Longevity Risk 2010', presentation to analysts

The Risk Transfer Market in Longevity





The need for alternative routes to longevity risk management



Existing Issues

Need for capacity

- Limited Reinsurance Capacity, especially for large transactions
- ■£10-20bn estimated capacity*
- ■£12bn of new annuity premiums a year in the UK[©]
- ■~£200 bn of existing UK reserves in 2009+
- ■~£1 trillion of outstanding occupational Defined Benefit Pension Liabilities

A solution for deferred risk...

 Capital markets hedge could be only cost efficient option for deferred business

+ Prudent value for Compulsory Purchase Annuities, gross of resinurance, by Miliman consultants from FSA returns – 'Longevity Risk' by Emma McWilliam;

Emerging Influences

Increase in required capital for annuities under Solvency II

Extent of increase depends on existing capital regime

A push towards standardization in the longevity market

 Increasing availability of standard derivatives and indices, e.g. LLMA

Bulk Annuities business is growing

■£30bn in the UK since 2006♥♥, various estimates for growth....

[©] Financial Times:

^{**}Deutsche Bank Estimate for non risk-based capital insurers

^{**}Starting with a non risk-based capital regime and for annuities in payment

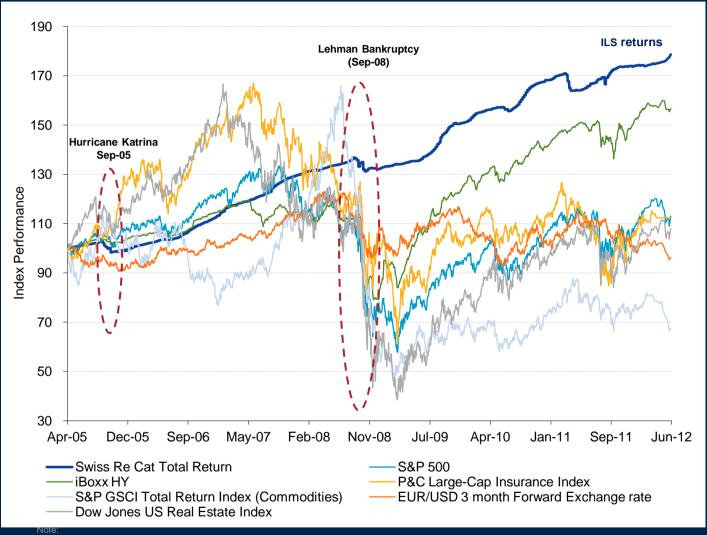
a Lane Clark Peacock - Pension Buyouts 2011



The Investor's perspective

Why Longevity as an Asset class? The ILS Market has performed well





. All indices are scaled to 100 as of April 1, 2005

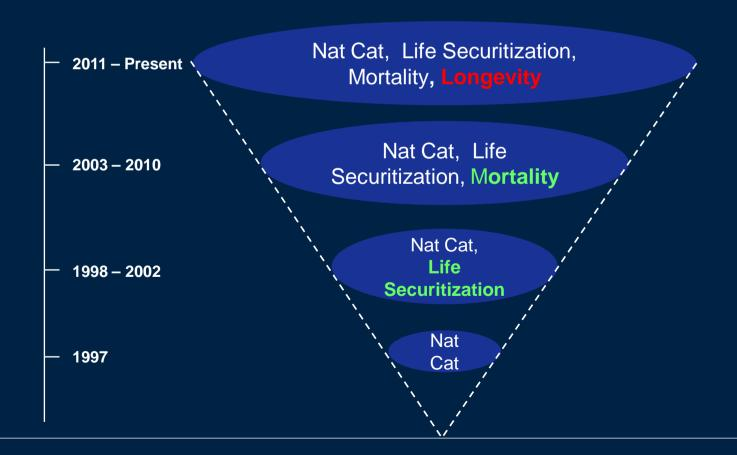
- 2. Swiss Re TR Cat Bond Performance Index tracks the total return for all outstanding US\$ denominated cat bonds, as available on Bloomberg
- 3. The iBOXX HY US\$ TR Index contains the 50 most liquid sub-investment grade US\$ denominated bonds issued by corporate issuers
- P&C Large-Cap Insurance Index is custom composite of USD stock prices of ACE, Allianz, Chubb, Munich Re, Swiss Re, Travelers and Zurich; index constituents
 are equally-weighted

Source: Deutsche Bank, Bloomberg

Longevity is evolving as an ILS investment....



- There are some key differences between existing ILS investments versus insurance risk from longevity
- Longevity risk is long-dated and linked to trends in mortality improvements





A move towards standardisation in the Longevity Market

Longevity Indices....



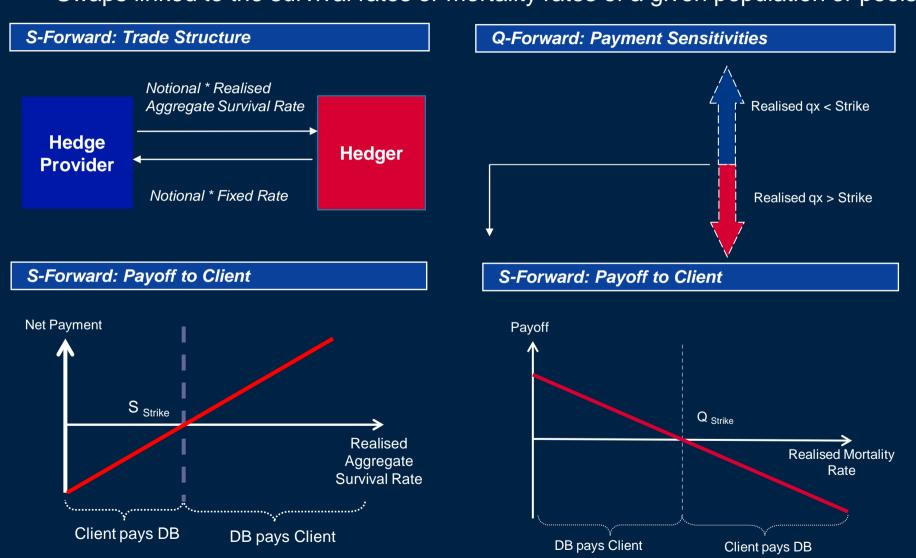
- A key feature of ILS market that is helping longevity to become an 'asset class' in its own right
 is the development of 'longevity indices'
- Number of attempts at launching indices have been made.
- The longest enduring have been those launched by institutions: e.g. Deutsche Borse (2005)
- LLMA launched indices for Holland, E&W, Germany, US in March 2012
- Indices really reference mortality rates, rather than being 'indices' as such

Reference Regions are expanding		
	LLIA Life & Longevity Markets Association	DEUTSCHE BÖRSE MARKET DATA
UK	✓	✓
Germany	✓	✓
US	✓	✓
Netherlands	✓	✓
France	*	×
Spain	x	×
Japan	×	×

'Standard' Longevity Derivatives S-Forwards and Q-Forwards



■ Swaps linked to the survival rates or mortality rates of a given population or pools





Capital Markets Solutions – A Template

Features of a 'Capital Markets' Longevity Hedge



The challenge is to match investors needs with hedgers needs Investors prefer:

- Loss Limiting
- Shorter dated than traditional reinsurance (10-20 years) via commutation mechanism
- Linked to population mortality Indices (ONS, CBS, Statistisches Bundesamt)
- Inflation escalation is excluded
- Transacted as a Derivative under ISDA or (re)insurance contract

=> Difficult to place annuity/pensions risk with investors;

but works if risks is appropriately structured

Challenges

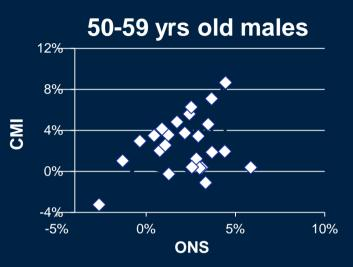


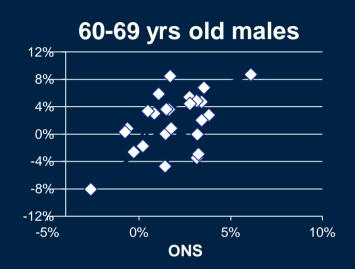
- The major challenge is around quantifying the amounts by which the hedge can depart from the portfolio
- To do that need to identify the causes which are:
- -Population basis
 - Improvements basis: General population vs annuitant population
 - Sampling basis Smaller pools have noisier mortality experience
 - Methods to quantify: Li and Hardy (2011), Coughlan et al (2011)
- -Term basis
 - Protection payoff covers the full liabilities
 - Can be quantified via simulations

Basis Risk Case Study: ONS vs CMI

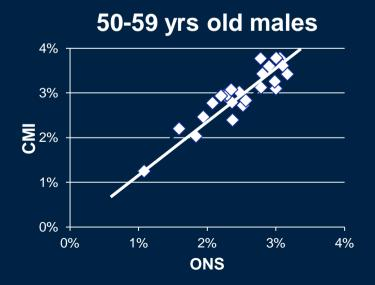


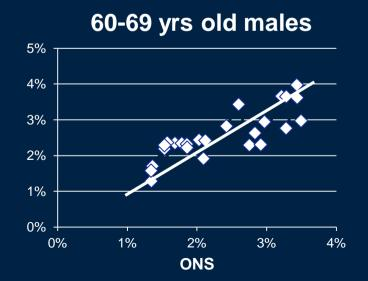
- YoY Improvements: **30-60%** correlation





- Rolling 10 yr Improvements: **70-90**% correlation







The AEGON-DB Case Study

Introduction to the Transaction



- In January 2012, Deutsche Bank and AEGON completed the largest longevity risk management transaction to date.
- The deal transferred longevity risk from €12bn of AEGON's €30bn of Dutch reserves.
- As well as being the largest index transaction to date, the transaction achieved a number of other important milestones:
 - The first trade to reference **population mortality** in Continental Europe (Holland)
 - ➤ The first trade to be targeted specifically to capital markets investors

Deutsche Bank 20

Transaction Key Features



Population Mortality Reference

■ The AEGON transaction references mortality of the Dutch Population as deduced from data by the Dutch National Office for Statistics. The portfolio hedged consists of a series of model points which are representative, in demographic breakdown and annuity amount, of the client's underlying portfolio.

Cashflows and Term

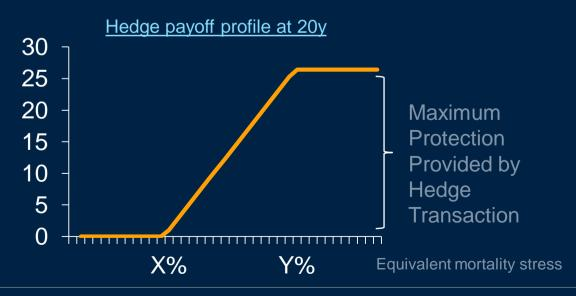
- The hedge terminates in 20 years time. Deal flows are as shown, but floating payments are capped and floored.
- A commutation mechanism determines the payment at maturity the mechanism is designed to provide longevity protection for liability cashflows occurring beyond the 20y maturity point.

Deutsche Bank 21

Transaction Key Features...continued



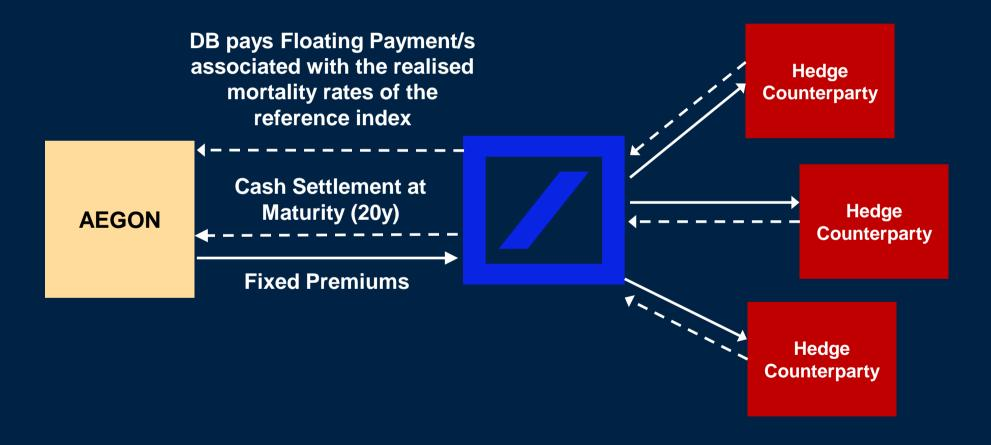
- Capped and Floored transaction: swap payments to AEGON are capped and floored at different equivalent levels of mortality stresses. An example of the structure of the cap and floor is shown here using the payment at maturity (the commutation payment) as an example
- **Legal Structure:** The legal structure of the transaction was as a derivative documented under the ISDA framework.



Deutsche Bank 22

Transaction Cash Flows







Thank you

Questions?